City of St. Louis Economic Growth & Development

Keeping St. Louis In Business



ST. LOUIS COUNCIL OF CONSTRUCTION CONSUMERS

December 14, 2017



SLDC Mission and Priorities

GROWING INVESTMENTS AND JOBS IN THE CITY OF ST. LOUIS BY ENHANCING THE VALUE OF REAL ESTATE WHILE ENABLING THE SUSTAINABILITY AND SUCCESS OF NEIGHBORHOODS.

Keeping St. Louis In Business

ST LOUIS DEVELOPMENT CORPORATION

Otis Williams
Executive Director,
SLDC



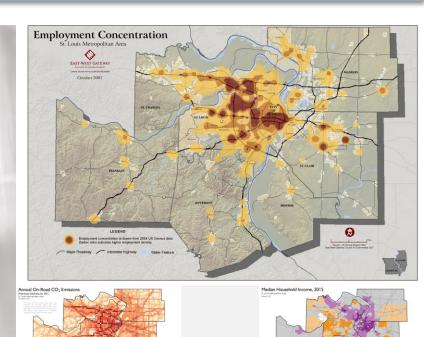
Lyda Krewson Mayor, City of St. Louis

- Targeted Development
- Innovative Reuse of Properties
- Neighborhood Support and Development
- Minority and Women-Owned Business Enterprise (M/WBE) Inclusion and Support



St. Louis Region at a Glance!

7,863 Square Miles
2.8 Million People
20th Largest Metro Region
1.1 Million Households
1.4 Million Workforce
\$132 Billion Economy
74,000 Businesses





- > 25 Largest international companies had over \$115B in revenue in 2015
- ➤ Inc. magazine's list of America's 5000 Fastest-Growing Private Companies 2016 ranks include 36 companies based in the St. Louis metropolitan area; 14 St. Louisbased firms ranked in the top 2,000.

⁻ Statistics obtained from the St. Louis Regional Chamber & St. Louis Economic Development Partnership

 $[\]hbox{-} \textit{Maps obtained from the East-West Gateway Council of Governments website.}$



Economic Highlights St. Louis is a Regional Economic Hub

The City of St. Louis represents more than 8% of the jobs and nearly 12% of the total wages in the State of Missouri, with the highest wage rates in the region

The City's major employers are from a diverse group of industries including healthcare, energy, financial services and industrials







St. Louis City at a Glance!

61 Square Miles 319K People Over \$4B of Construction Over 7K Units Rehabbed Home to...

Anheuser-Busch, Nestle Purina, Stifel Nicolaus, Wells Fargo Advisors, Peabody, St. Louis Cardinals, St. Louis Blues, and BJC Healthcare







City Employment By Sector

The City's employment base is diverse, led by the Trade, Transportation, and Utilities, Professional and Business Services, and the Education and Health Services sectors

In 2016, the St. Louis MO-IL MSA saw larger employment growth in the Construction and Other services as well as equal growth in the Education and Health sectors relative to the U.S.

City Non Farm Payroll Jobs by Sector for 2016

19% Trade, Transportation & Utilities

18% Education & Health Services

15% Professional & Business Services

12% Government

11% Leisure & Hospitality

8% Manufacturing

6% Financial Activities

5% Mining, Logging & Construction

4% Other Services

2% Information

Influx of Daily Commuters Increase City Population by 36%

St. Louis City Total Residents	318,809
St. Louis City Estimated Daily Population	433,778
St. Louis City Daytime Pop. Change Due to Commuting	114,969



Projects Planned or Underway Summary - 2017

TOP PROJECTS BY COST

National Geospatial-Intelligence Agency \$1.75 B

SLU SSM Hospital \$575.0m

City Arch River \$380.0m

Railway Exchange \$250.0m

Ballpark Village Phase II \$260.0m

CORTEX Phase III \$175.0m

City Foundry Phase I \$134.1m

Union Station \$120.0m

Jefferson Arms \$103.7m

100 N Kingshighway \$103.0 m

The Armory \$82.8m

The Armory \$82.8m

705 Olive \$50 m


Over 40 Major Projects & Almost \$5B invested

















Cortex Summary

INNOVATION CENTERS LOCATED IN CORTEX



» Center for Emerging Technologies



» BioGenerator Accelerator



» Cambridge Innovation Center



» Venture Café



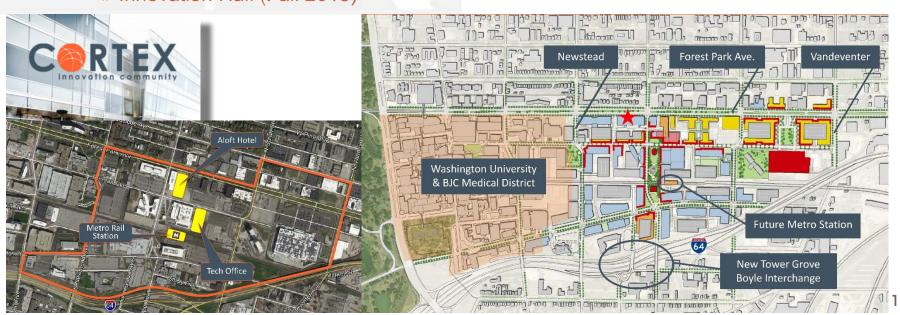
» Sling Health Labs / MEDLaunch



» Capital Innovators

» Innovation Hall (Fall 2018)

Projected		30% Achieved to Date
4M	Square Feet	1.6M
\$2.3B	Development Cost	\$515M
15,000	Permanent Jobs	4,100
\$825M	Annual Payroll	\$225M
400+	Companies	250+





T-REX











- → >230 Jobs Created (500 FTE Jobs over the next 5 years)
- □ Home to: Arch Grants, Cultivation Capital, Information Technology Entrepreneur Network (ITEN), and Six Thirty.
- ☐ These groups invest and provide startup grants for entrepreneurs enabling instant access to information and capital for their ventures.







NGA



- North St. Louis Site Chosen June 2016
- 3,150 employees; Average salary \$98,000; Approximately \$3 million in Earnings Tax (annually); Approximately \$8 million in Withholdings Tax (annually); \$1.75 billion estimated cost; 1,350 construction jobs
- RFP's for abatement, demolition, soil remediation, excavation & grading, and hauling & disposal complete or underway
- **Project Connect Action Plan being** completed with the Community
- Release construction solicitation to the industry 2017
 - Construction Complete 2023-2024



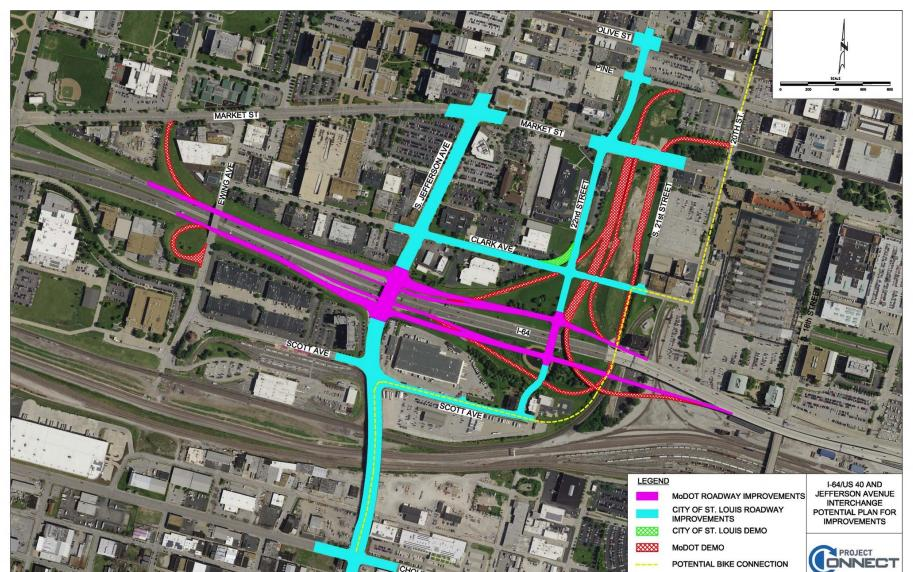


NGA: Infrastructure Investment





NGA: Infrastructure Investment





50,000 employees Over 8 million square feet of office space



For more information contact:

Otis Williams | Executive Director St. Louis Development Corporation Williamsot@stlouis-mo.gov 314.657.3700

Thank you!